Shipping and Logistics Policy

We understand that efficient shipping and timely delivery are essential for your business. Here's what you need to know about our shipping process and logistics:

- Shipping Methods and Lead Times:
- \cdot We offer small parcel and LTL freight methods to accommodate your needs.
- The estimated lead times for our standard ground shipping are typically five business days for domestic shipments.

- We are pleased to offer free freight on orders of 144 (150 in Canada) toilet seats or more. This allows you to maximize cost savings while maintaining inventory levels.
- Please keep in mind that the free freight policy applies specifically to orders of 144 (150 in Canada) toilet seats or more. The customer will prepay shipping costs for orders that do not meet this threshold.

 Our toilet seats are carefully packaged to ensure safe transit and minimize the risk of damage during shipping. Each package is labeled with clear product information and barcodes for efficient tracking and inventory management.

Tracking and Delivery Confirmation:

- Once your order is shipped, we will provide you with a tracking number upon request, allowing you to monitor the progress of your shipment.
- In case of any delays or issues, our customer support team will be readily available to assist you.

Should you have any specific shipping requests or questions regarding logistics, please don't hesitate to contact our dedicated customer service team at 1-800-265-3666. We are committed to ensuring a smooth shipping experience for you and your customers.

Thank you for choosing Centoco. We look forward to serving you and fulfilling your wholesale toilet seat needs efficiently and reliably.



| Centoco | Bemis | Church | Kohler |
|------------------|-----------------|-------------------|-----------|
| | COMMERCIA | L SEATS | |
| 220 | 75 | 75 | - |
| 1620 | 175 | 175 | - |
| 300CC | 955CT | 397CT | K-4680C |
| 300CCSS | 955SSCT | 397SSCT | - |
| 440TM | - | - | K-4662 |
| 460STS | - | - | - |
| 460TM | 950 | 320 | K-4660 |
| 500CCSS/500CC | - | - | - |
| 550STSCC | 1055 | 255 | K-4731C |
| 630/630ST | - | - | - |
| 800TM | 1900 | - | - |
| 820TM | 1950 | 390TL | - |
| сом | MERCIAL SEAT | S - FAST-N-LOCH | ζ |
| | | ut FAST-N-LOCK hi | |
| 1500STSCCFE | 1655CT | 9500CT | K-4666C |
| 1500STSCCSSFE | 1655SSCT | 9500SSCT | K-4666SC |
| 440STSFE | - | - | - |
| 440STSSFE | - | - | - |
| 460STSFE | - | - | - |
| 500STSCCFE | 1955CT | 295CT | K-4670C |
| 500STSCCSSFE | 1955SSCT | 295SSCT | K-4670SC |
| 800STSFE | 1900SS | 383SS | - |
| 800STSSFE | - | - | - |
| 820STSFE | 1950 | 293SS | - |
| 820STSSFE | - | - | - |
| COMMERCIAL SEA | TS - ANTIMICRO | BIAL AND/OR FIR | |
| AM2300STSCC | BB955CT | 1580CT | K-4686A |
| AM500STSCCFE | 2155CT | 2155CT | K-4731SA |
| AM500STSCCSSFE | 2155SSCT | 2155SSCT | K-4670-SA |
| AM820STS | 7850TDG | 7850TDG | - |
| AMFR1500STSCCSS | 3155SSCT | 3155SSCT | K-4666SA |
| AMFR440STSS | - | - | - |
| AMFR460STS | 7750TDG | 7750TDG | - |
| AMFR500STSCCFE | 1955CTFR | - | - |
| AMFR500STSCCSSFE | 1955SSTFR | - | - |
| AMFR800STSS | 7800TDG | 7800TDG | - |
| AMFR820STS | - | - | - |
| | MOLDED WO | OD SEATS | |
| | 500EC | 540EC | - |
| 700 | | | |
| 700 900 | 1500EC | 585EC | - |
| | 1500EC 600E4 | 585EC 640E4 | - |
| 900 | | | - |

| Centoco | Bemis | Church | Kohler | |
|--------------------|---------------|----------------|----------------|--|
| | RESIDENTIAL | PLASTIC SEATS | | |
| 1200 | 70 | 70 | K-4775, K-4689 | |
| 1200BP8 | 70TK | 70TK | K-4775, K-4689 | |
| 1600 | 170 | 170 | K-4774, K4688 | |
| 1600BP8 | 170TK | 170TK | K-4774, K4688 | |
| 4100LC | 800EC | 130EC | K-4644 | |
| 3700SCLC | 730SLEC | 720SLEC | K-4636, K-4748 | |
| 3800SCLC | 7300SLEC | 7200SLEC | K-4639 | |
| 4000LC | 100EC | 100EC | - | |
| 4200LC | 1800EC | 130EC | K-4659 | |
| 750CT | 200TCA | 300TCA | - | |
| 750SCCT | 200E4 | 300E4 | - | |
| 8000LC | 1100EC | 1100EC | - | |
| 950CT | 1200TCA | 380TCA | - | |
| 6500SC | 1200E4 | 380E4 | - | |
| ELJER EMBLEM SEATS | | | | |
| EMB201 | 124-0200 | 124-0200 | - | |
| EMB601 | 124-0205 | 124-0205 | - | |
| | HOSPITALITY | PLASTIC SEATS | | |
| 1400SC | 790TDGSL | 790TDGSL | - | |
| 1700SC | 7900TDGSL | 7900TDGSL | - | |
| 3700SC | 730SL | 730SL | | |
| 3800SC | 7300SL | 7300SL | K-4734, K-4733 | |
| 440STS | 760T | 760T | K-4663 | |
| 800STSFE | 7600T | 7600T | - | |
| 820STSFE | 7650T | 7650T | | |
| | MEDICAL ASS | SISTANCE SEATS | | |
| 3L1500STSCC | - | - | - | |
| 3L300STSCC | 3L2055T | 3L2055T | - | |
| 3L440STS | - | - | - | |
| 3L460STS | 3L2050T | 3L2050T | - | |
| 3L500STSCC | 3L2155T | 3L2155T | - | |
| 3L800STS | - | | - | |
| 3L820STS | 3L2150T | 3L2150T | | |
| HL1500STSCC | - | - | - | |
| HL300STSCC | 2L2055T | 2L2055T | | |
| HL440STS | 2220351 | 2020551 | - | |
| HL440STS | - | 21 20507 | - | |
| HL460STS | 2L2050T | 2L2050T | - K_//570CA | |
| | 2L2155T | 2L2155T | K-4679CA | |
| HL800STS | - 21 2150T | - | - | |
| HL820STS | 2L2150T | 2L2150T | - | |

USA

Centoco Manufacturing LLC 809 E. Fifth Street McCrory, Arkansas, USA, 72101

Canada Centoco Plastics Ltd.

2450 Central Avenue Windsor, Ontario, Canada N8W 4J3

Phone: 1-800-265-3666

Phone: 519-948-2300

Visit www.centoco.com to learn more.

Wholesale Product Guide

Centoco Toilet Seats







Commercial Seats

Featuring New FAST-N-LOCK Mounting System

Series 500 ongated. Institutiona

mmercial, Heavy-







Series 440 nular Residentia nercial

Series 800

mercial, Hotel/

stitutional.

Q

 \cap

Series 460 Regular. Institutional mmercial, Hotel/ ospitality

Series 820

ongated, Institutional, nmercial. Hotel/ ospitality




Solid Plastic with Cover





Series 1200 Regular, Residential, Economy

Series 1600 Series 1200BP Elongated, Residential, Economy Bulk Pack, Economy



Series 600 Elongated, Residential, Light-Duty,Commercial, Hotel/Hospitality

Safety Close

Slow Close Seats

Series 750SC

Regular, Residential, Premium, Safety Close

Regular, Residential, Light-Duty, Commercial





Series 950SC Elongated, Residential, Premium, Safety Close

Series 1400SC Regular, Residential, Luxury,Hotel/Hospitality, Safety-Slow Close



NEW - Bulk Pack Elongated, Residentia Deluxe, Safety-Slow



es 700

Centocore Seats

Molded Wood Seats



5700SC



eries 900

Polypropylene Shell A high gloss scratch resistant finish that

Molded Wood Core Durable seat that won't crack, chip, dent, flatten, flake, or fade like other wood seats.

won't stain or discolor

Series 3700SCBP8 NEW - Bulk Pack Regular, Residential, Deluxe, Safety-Slow

Safety Close +

Lift & Clean







Series EMB 201 Regular, Eljer, Residential, Light-Duty, Commercial







Series 1600BP Bulk Pack, Economy





Series 1700SC

Elongated, Residential, Luxury,Hotel/Hospitality, Safety-Slow Close

Series 3700SCLC

Regular, Residential, Deluxe, Safety-Slow Close, Lift & Clean



Series 4100



Series 4200 Elongated, Residential, Light-Duty, Commercial Regular, Residential, Light-Duty, Commercial



Series 550

Elongated, Institutional, Commercial, Heavy-Duty

Solid Plastic Seats



Commercial

Commercial/Hospitality

Series 220

Series 300 Series 500 Regular, Residential, Regular, Institutional, Elongated, Institutional, Commercial, Light-Duty Commercial, Heavy-Duty



Hospitality





Series 950 Elongated, Residential, Premium



Series 1500 Elongated, Institutional, Commercial, Extra Heavy-Duty





Visit www.centoco.com for more.





Medical Assistance

Solid Plastic/Raised Seats



Series 3L440 Series 3L460 3" Med-Assist Lift Seat, 3" Med-Assist Lift Seat, Regular Regular, Extra Heavy-Duty



Series 3L300

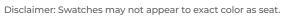
3" Med-Assist Lift Seat, Regular








2" Med-Assist Lift Seat, Elongated, Extra Heavy-Duty









Series 3800SC

Series 3800SCLC

Elongated, Residential, Deluxe, Safety-Slow Close, Lift & Clean

Series 3700SC Regular, Residential, Deluxe, Safety-Slow Close



Elongated, Residential, Deluxe, Safety-Slow Close

Series 620 Elongated, Light-Duty, Commercial, Hotel/ lospitality

Series 800

-lotel/Hospitalit

Elongated, Residential,

Institutional, Commercial,



Series 820 Elongated, Institutional, Commercial, Hotel/



Series AM2300 Juvenile, Institutional, Commercial
































Series 750

Regular, Residential, Premium

Series HL460

2" Med-Assist Lift Seat, Regular, Extra Heavy-Duty

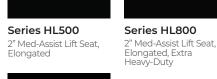
2" Med-Assist Lift Seat,

Regular, Extra

Heavy-Duty




Series HL820









Series 3L1500 3" Med-Assist Lift Seat, Elongated, Extra Heavy-Duty

Series 3L500 Series 3L800 3" Med-Assist Lift Seat, Elongated Elongated, Extra Heavy-Duty













3" Med-Assist Lift Seat,



2" Med-Assist Lift Seat,

Series HL440

Regular

